

吉利泛車控股有限公司

GEELYAUTOMOBILE HOLDINGS LIMITED

Corporate Presentation

Oct 2019

Sales Performance

Jan-Sep 2019

Overall: 958,110 units -16% YoY

Domestic: 909,631 units -19% YoY

Exports: 48,479 units +202% YoY

NEEV: 78,738 units +83% YoY

Sedans(New Emgrand+Vision+Emgrand GL+Kingkong+Borui+Binrui+03)

374,233 units -21% YoY

SUVs (Vision SUV+Boyue+X1+X3+S1+Emgrand GS+Binyue+01+02)

558,978 units -16% YoY

MPV(Jiaji)

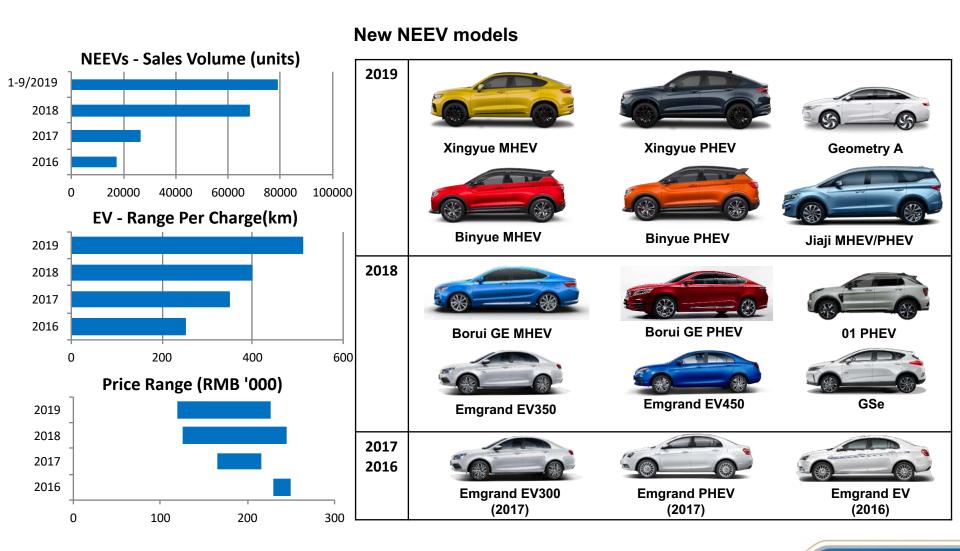
24,899 units







New Energy and Electrified Vehicles



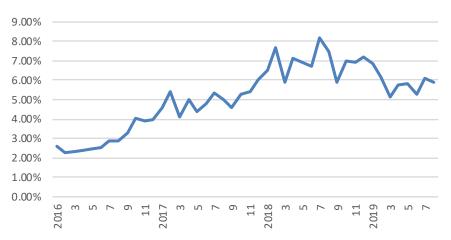
Sales Performance



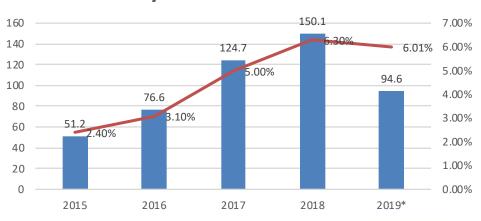
Domestic Sales Volume (3MMA+/-%)



Market Share



Yearly Sales Vol & Market Share

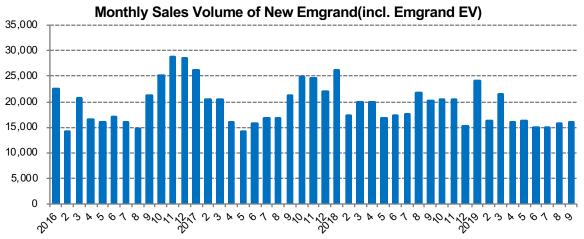


*End to Sep

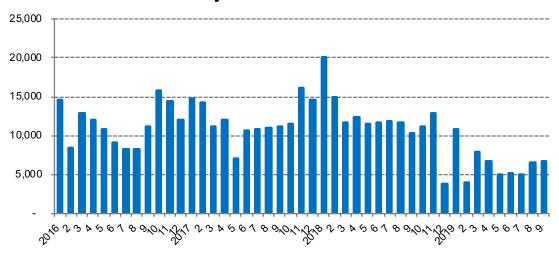


New Emgrand & Vision





Monthly Sales Volume of Vision



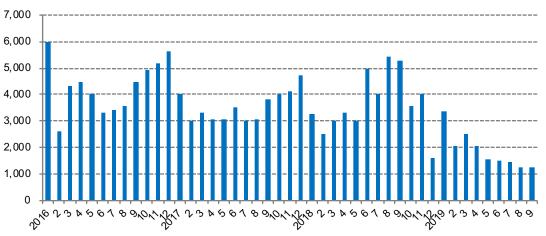


GEELY

Borui GE

Monthly Sales Volume of Borui(incl. Borui GE)





Powertrain: 1.5TD+48V BSG +7DCT

1.5TD+EV Motor+7DCT

Dimension: 4986/1861/1513

Wheelbase: 2870

Power: 142kw/192kw

Max. Torque: 300/425 N.m/rpm

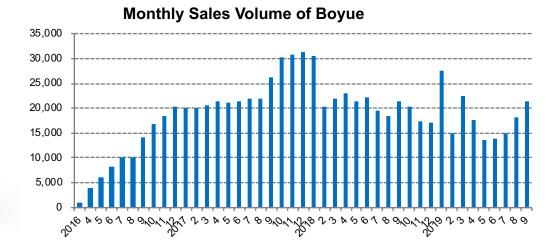
MSRP: RMB 136,800-199,800

Fuel consumption: 5.8L/100km 1.6L/100km



Boyue





Engine: 1.8T, 2.0L **Transmissions**: 6MT, 6AT

Dimension: 4519/1831/1694

Wheelbase: 2670

Power: 135Kw (1.8T) **Max. Torque:** 285/1500-4000

N.m/rpm(1.8T)

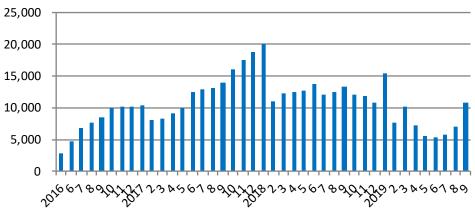
MSRP: RMB98,800-159,800



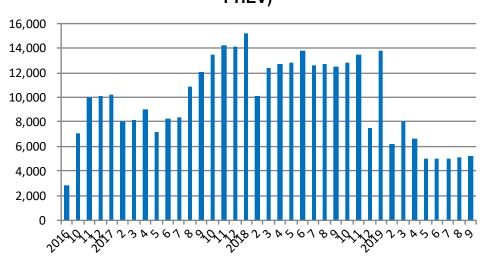
Emgrand GS & GL



Monthly Sales Volume of Emgrand GS(incl. GSe)



Monthly Sales Volume of Emgrand GL(incl.GL PHEV)

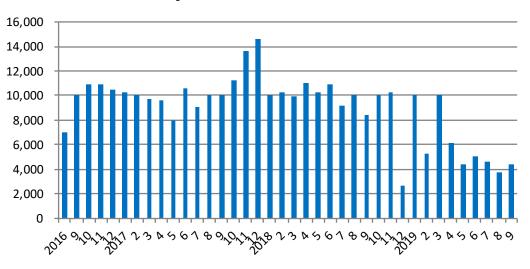




Vision SUV

Monthly Sales Volume of Vision SUV





Engine: 1.3T, 1.8L **Transmissions**: CVT, 5MT

Dimension: 4500/1834/1707

Wheelbase: 2661

 Power:
 98kw/5500rpm (1.3T)

 Max. Torque:
 185/2000-4500N.m/rpm

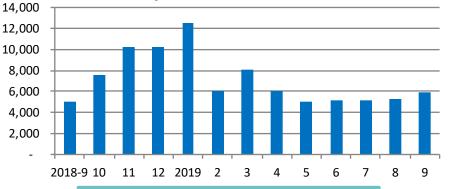
 MSRP:
 RMB74,900-101,900



New Model – Binrui & Binyue



Monthly Sales Volume of Binrui



 Engine:
 1.5T, 1.0T

 Transmissions:
 7DCT, 6MT

 Dimension:
 4330/1800/1609

Wheelbase: Power: 2600

Max. Torque: 130kw/5500rpm (1.5T)

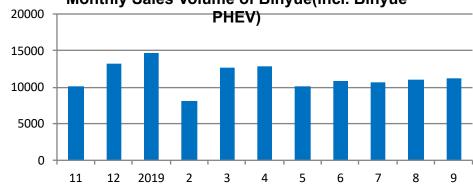
255/1500-4000

N.m/rpm (1.5T)

MSRP: RMB78,800-118,800



Monthly Sales Volume of Binyue(incl. Binyue



Engine: 1.4T, 1.0T

Transmissions: 6DCT,CVT,6AT,6MT

Dimension: 4680/1785/1460

Wheelbase: Power: 2670

Max. Torque: 98kw/5200rpm (1.4T)

215/2000-4000 N.m/rpm (1.4T)

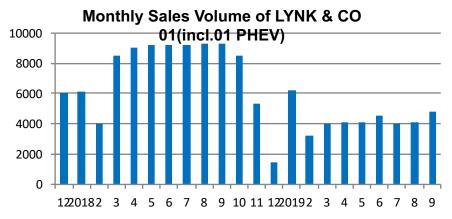
MSRP: RMB79,800-110,800

LYNK & CO

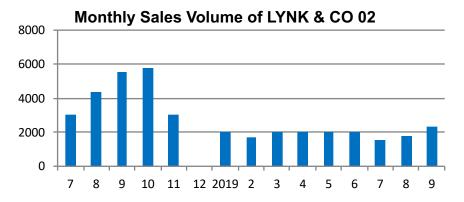
- JV with 5:3:2 shareholding structure between the company, Volvo Car and the Zhejiang Geely holding group
- Supplement current market coverage by Geely (mass) and Volvo brands (premium), targeting at global high-end market segment
- 263 dealers in China until 2019H1
- 2020 in Europe, followed by USA;
 10 new models by 2020
- Lynk & Co recorded 89,090 unit sales volume in Jan to Sep(+2% YoY).



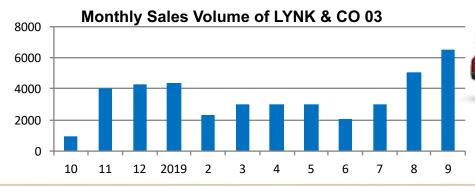
LYNK & CO













03

New Products

"Geely" brand:

- A MPV model targeted at business and corporate users
- A compact SUV model
- A compact sedan model
- "NEEV" versions for major existing models

"Geometry" brand:

A brand new model

"Lynk&Co" brand:

- Two brand new models
- "NEEV" versions for "02" and "03" models





New-Vehicle Quality

J.D.Power 2019 China Initial Quality Study[™] (IQS)#

Brand	PP100	Overall Rank
Lynk&Co	91	12
Mass Market Average	97	
Luxury Average	81	



based on responses from 33,468 vehicle owners who purchased their cars between May 2018 and March 2019. The study includes 266 models from 67 different brands and was fielded from November 2018 through May 2019 in 75 major cities across China.

^{*} ranking amongst Chinese brands

Geely GKUI

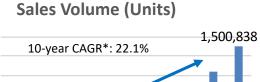
- GKUI smart ecosystem comprises:
 - ✓ The cloud storage
 - A desktop similar to your phone
 - ✓ A driver unique ID, safe and reliable
 - ✓ App-based ecosystem
- Powerful Speech recognition
- Fast interactive, timely system update
- First installed in 2018 Boyue, and later in all other models

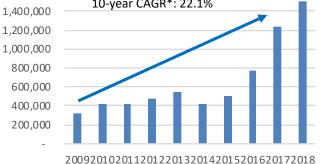




1,600,000

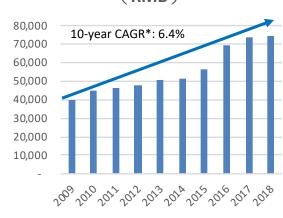
Financial Performance





*CAGR: Compound Annual Growth Rate

Average Ex-factory Prices (RMB)



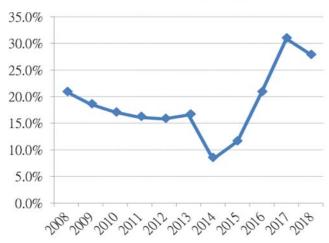
Cash DPS** (HK cents)

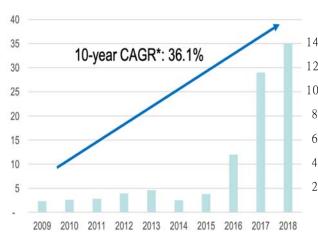
Net Profit (RMB Million)

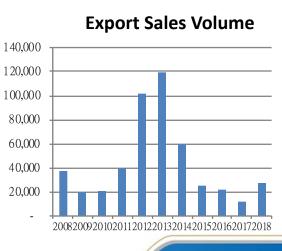


*CAGR: Compound Annual Growth Rate

Return of Equity







Auto Finance Joint Venture



- Registered capital RMB 4 Billion
- Commenced operation in Sep 2015
- Wholesales financing solutions to dealers
- Retail financing solutions to endcustomers
- Focusing on Tier-1 & -2 cities initially
- Supporting Geely, Lynk & Co and Volvo Car brands
- Progressively covering the whole China market
- 2019H1 net profit RMB 232.7M

Strategy

Products:	 Platform and modular architecture; Focus on powertrain technology; In-house international design capabilities; Joint product architecture with Volvo Car; Focus on EV, PHEV & MHEV to speed up new energy product offerings; Strategic alliance to upgrade technologies
Services:	 More than 980 Geely dealers ,118 Geometry dealers and 263 LYNK & CO dealers in China; 16 sales agents, 249 sales and service outlets in 16 oversea countries; Vehicle finance JV with BNP Paribas Personal Finance
Branding:	 "Geely" brand for mass market; "Lynk&Co" brand for upper market; "Geometry" brand for BEV market



Geely Automobile in Figures

Year started:	1998	
Total workforce:	45,500 (on Jun. 30 th , 2019)	
Manufacturing facilities:	12 plants in China + 1 JV plant in Belarus	
Products:	17 major models under 4 platforms & 2 modular architecture	
Distribution network:	More than 980 Geely dealers ,118 Geometry dealers and 263 LYNK & CO dealers in China	
2019 1H Sales Volume:	651,680 units	
2019 1H Revenues:	US\$6.78 billion	
Market Capitalization:	US\$15.8 billion (on Oct 10th, 2019)	

Important Notice

The information contained herein is meant for presentation purposes only and may not be used and relied upon by any other party. It is not to be taken in substitution for the exercise of judgement. You shall be solely responsible for making your own independent investigation of the merits of the discussions mentioned in this presentation. Geely Automobile Holdings Limited does not make any representations, warranty or guarantee as to the accuracy, completeness or correctness of the contents contained herein. The reproduction and/or dissemination of the contents herein is prohibited without our prior approval. Geely Automobile Holdings Limited and its officers, directors and employees accept no liability whatsoever for any direct or consequential loss howsoever arising from any use of this presentation or further communication given in relation to this presentation or its contents or otherwise arising in connection therewith.

Note: Sources of all data contained in this presentation are from Geely Automobile Holdings Ltd., except specified otherwise.